

TMT Steel Public Company Limited

Opportunity Day Performance Year End 2020



Providing structure of your imagination

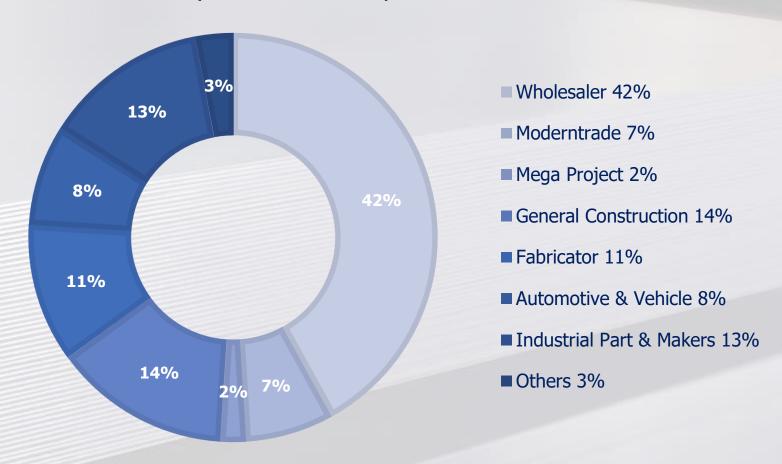






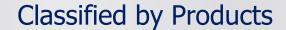
D TMT Business

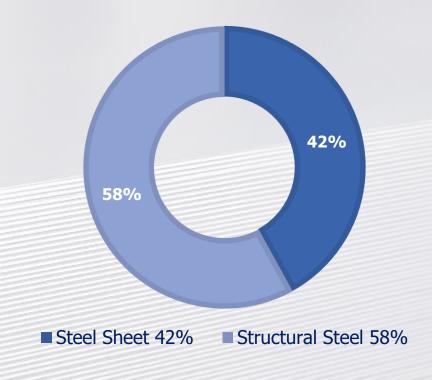
Classified by Business Group



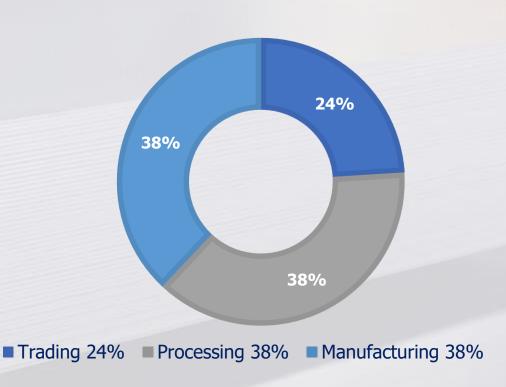


D TMT Business





Classified by Process







- COVID-19 Pandemic
- Economic Slowdown
- Domestic Consumption
- Private Investment
- Government Investment

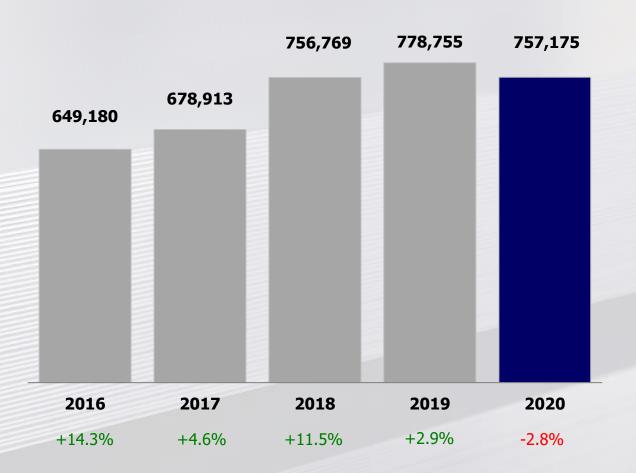


Thailand Apparent Finished Steel Consumption



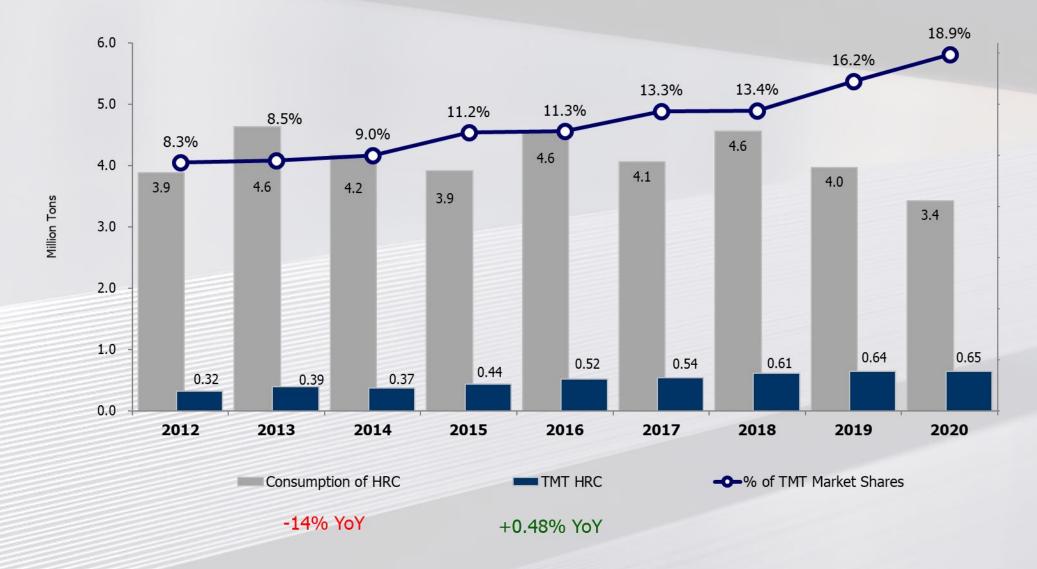


Sales Volume (Ton)





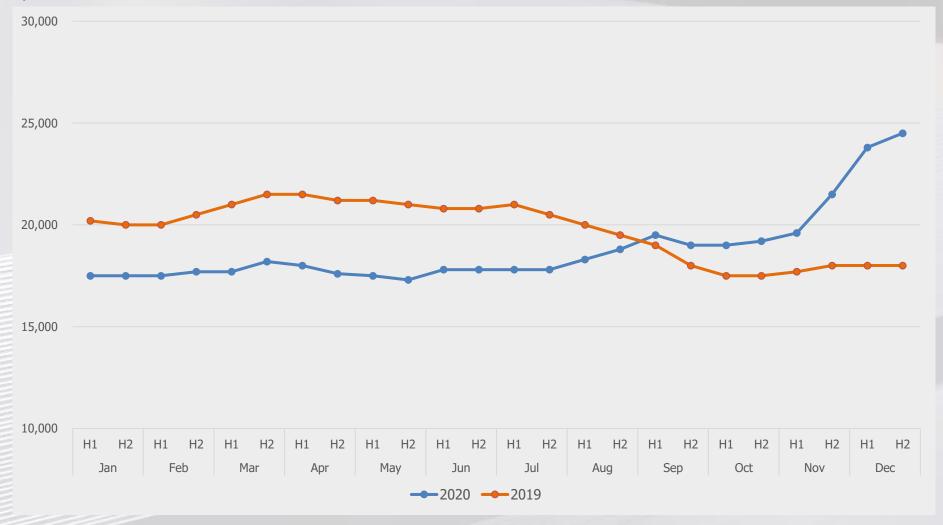
TMT Market Share (Hot Rolled Coil)





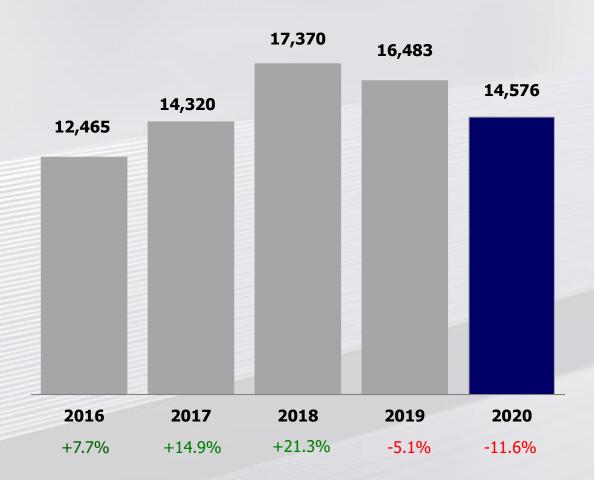
2020 Thailand Domestic Steel Price (Hot Rolled Coil)

Baht/Ton





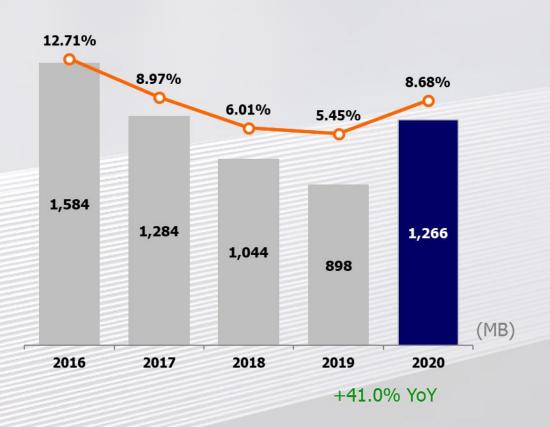
Sales Revenue (MB)







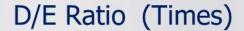
GROSS PROFIT



NET PROFIT











Liquidity Ratio (Days)



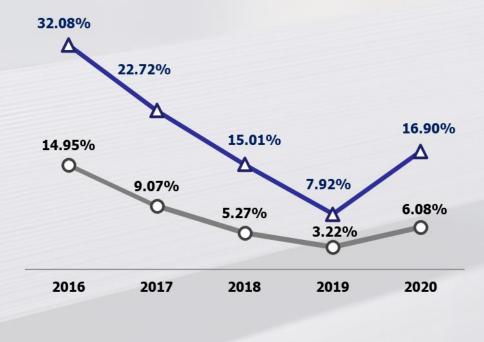
2016	2017	2018	2019	2020







Profitability Ratio (Days)



-A-ROE

-O-ROA





Operation

- Increased warehouse spaces 9,600 square meters.
- Applied Automation to reduce employee's workload, accident and increased productivity to 17.24%.
- Investment for 2021-2022 (CAPEX 600 MB)
 - 1. Warehouse 4,000 Tons (Q2-2021)
 - 2. Tube Mill 78,000 Tons/Year (Q3-2021)
 - 3. Slitter 74,000 Tons/Year (Q1-2022)
 - 4. Stay Flat 180,000 Tons/Year (Q1-2022)



Sustainability

- SET Award, Outstanding Innovative Company (STAY FLAT Products)
- Listed in THSI
- CSR DIW Award (Continuous)
- Sustainability Disclosure Award (Thaipat)
- ESG100 (Thaipat, 5th consecutive year)
- Carbon Emission Management
- Social Contribution









- Uncertainty of Supply
- Price Volatility
- Customer Confidence
- Technology





Supply Chain Collaboration



Providing structure of your imagination



Supply Chain Collaboration



Q&A









**** 02-685-4000 #4003





Disclaimer

This presentation material has been prepared solely for informational purposes only. TMT is furnishing it solely for use by prospective investors / analysts in the proposed event. TMT makes no representations or warranties as to the accuracy or completeness of such information. By accepting this material each recipient agrees that TMT shall not have any liability for any representations (express or implied) contained in, or for any omissions from this presentation. The information contained herein does not purport to be all-inclusive or to contain all of the information that may be material to the recipient's decision. Each recipient of the information and data contained herein should perform its own independent investigation and analysis of the transaction and the creditworthiness of TMT.

